





WELCOME TO WOODWARM ECO STOVES

Using only the finest quality steel and the most innovative craftsmen and designers we've created an industry leading range of environmentally friendly stoves which are exceptionally easy to light and control.

By combining an advanced air wash and tertiary air system within the combustion chamber to burn off more pollutants, we have exceeded the Ecodesign Ready standard for ultra low emissions. Our Phoenix Eco and Fireview Eco stoves also surpass the independent clearSkies emissions and energy performance certification scheme. clearSkies Level 5 is the highest level to exceed the Ecodesign standards and all Woodwarm Eco Stoves meet this criteria. All are suitable for use in smokeless areas.

Our Eco Convector Stoves come into their own where distances from combustibles are a concern. With an integral heatshield incorporated in their design, they have a greater capacity for use where conventional stoves cannot be installed.

We hope you enjoy our Eco Stoves with the added comfort that each comes with a 10 year guarantee.*

*For full guarantee terms & conditions please see: woodwarmstoves.co.uk/10-year-guarantee













WOODWARM STOVES AND TREES FOR CITIES ARE WORKING IN PARTNERSHIP TOWARDS CREATING A GREENER UK.

Trees for Cities is a UK charity that helps bring together local communities to work on practical greening and educational projects in urban spaces. To date a million trees have been planted with the help of over 6,000 volunteers across UK towns and cities.

Wood fuel is carbon neutral. Trees absorb as much carbon in their growth as they release when they are burnt which is why wood is the fuel of the future.

To enhance the green credentials of our ultra low emission Ecodesign Ready woodburning stoves we have committed to planting a tree for every stove sold.

Trees for Cities and Woodwarm Stoves are passionate about ensuring cleaner air throughout the UK both for today and for future generations, well ahead of the 2022 Clean Air Act regulations.

To find out more about Trees for Cities, or to make your own independent donation please see their website: www.treesforcities.org

Woodwarm recommend the use of wood from a sustainable source that is dried to at least 20% moisture. To find a sustainably sourced supplier please see the Woodsure website: woodsure.co.uk





CONTENTS

PAGE 6-9	5kVV FIREVIEVV ECO
PAGE 10-13	7kW FIREVIEW ECO
PAGE 14-17	9kW FIREVIEW ECO
PAGE 18-21	4kW PHOENIX FIREWREN ECO
PAGE 22-25	5kW PHOENIX FIREGEM ECO
PAGE 26-27	5kW PHOENIX FIREBRIGHT ECO
PAGE 28-31	6kW PHOENIX FIREBLAZE ECO
PAGE 32-35	8kW PHOENIX FIREBUG ECO
PAGE 36-46	stove dimensions & accessories

5kW FIREVIEW CO CONTEMPORARY

The smallest stove in the Fireview range still produces 5kW of heat and is extremely efficient. It also boasts, as do all our stoves, accreditations for ultra low emissions, exceeding the targets set by the 2022 Clean Air Act. Making it a true environmental leader. Pictured opposite. Fireview Eco C5-S with Standard Leg base.

- Ultra low emissions. Exceeding the Ecodesign Ready 2022 standard.
- Has achieved clearSkies level 5 certification.
- Exceptionally easy to light and control.
- Advanced clean burn air wash system that keeps the glass clear.
- Handcrafted in Devon using only the finest quality steel.
- Full riddling grate and ashpan.
- Max log length 400mm.
- Multifuel stove. Can also be used for woodburning only, due to its true flat grate.
- Compatible with rear flue adapter.
- Suitable for a 12mm superimposed hearth.
- Wood efficiency 82.5%. Solid fuel efficiency 80.6%.
- Passive air capability.

Stove dimensions. See page 36.











Standard height. Fireview Eco C5-S.

Integral Log Store Style base. Fireview Eco C5-L.



WOOD

CO Emissions 0.09% (Eco pass level to be less than 0.12%) Particulate Matter 26 Nmg/m³ (Eco pass level to be less than 40)

SOLID FUEL

CO Emissions 0.05% (Eco pass level to be less than 0.12%) Particulate Matter 19 Nmg/m³ (Eco pass level to be less than 40)

Full list of emissions on page 44.

Available in a range of Stove Bright® colours.







Rich Brown Honey-glo



Metallic







Metallic



5kW FIREVIEW co traditional

Unlike an open fire, where the majority of the heat goes up the chimney, Fireview Eco stoves naturally emit heat into the heart of the room. This means our clean burn technology can reduce emissions by as much as 90%. Pictured opposite. Fireview Eco T5-L with Integral Log Store Style base.

- Ultra low emissions. Exceeding the Ecodesign Ready 2022 standard.
- Has achieved clearSkies level 5 certification.
- Exceptionally easy to light and control.
- Advanced clean burn air wash system that keeps the glass clear.
- Handcrafted in Devon using only the finest quality steel.
- Full riddling grate and ashpan.
- Max log length 400mm.
- Multifuel stove. Can also be used for woodburning only, due to its true flat grate.
- Compatible with rear flue adapter.
- Suitable for a 12mm superimposed hearth.
- Wood efficiency 82.5%. Solid fuel efficiency 80.6%.
- Passive air capability.

Stove dimensions. See page 36.











Standard height. Fireview Eco T5-S.

Integral Log Store Style base. Fireview Eco T5-L.



WOOD

CO Emissions 0.09% (Eco pass level to be less than 0.12%) Particulate Matter 26 Nmg/m³ (Eco pass level to be less than 40)

SOLID FUEL

CO Emissions 0.05% (Eco pass level to be less than 0.12%) Particulate Matter 19 Nmg/m³ (Eco pass level to be less than 40)

Full list of emissions on page 44.

Available in a range of Stove Bright® colours.







Rich Brown Honey-glo

Metallic







Light Charcoal

Metallic



7kW FIREVIEW O CONTEMPORARY

The 7kW Fireview stove is suitable for larger living spaces. When using a twin wall flue system, distance to combustibles at rear can be reduced to only 150mm, making our Eco range excellent freestanding stoves where no chimney is present. Pictured opposite. Fireview Eco C7-L with Integral Log Store Style base.

- Ultra low emissions. Exceeding the Ecodesign Ready 2022 standard.
- Has achieved clearSkies level 5 certification.
- Exceptionally easy to light and control.
- Advanced clean burn air wash system that keeps the glass clear.
- Handcrafted in Devon using only the finest quality steel.
- Full riddling grate and ashpan.
- Max log length 400mm.
- Multifuel stove. Can also be used for woodburning only, due to its true flat grate.
- Compatible with rear flue adapter.
- Suitable for a 12mm superimposed hearth.
- Wood efficiency 79.0%. Solid fuel efficiency 79.0%.
- Passive air capability.

Stove dimensions. See page 37.













Standard height. Fireview Eco C7-S.

Integral Log Store Style base. Fireview Eco C7-L.



WOOD

CO Emissions 0.08% (Eco pass level to be less than 0.12%) Particulate Matter 29 Nmg/m³ (Eco pass level to be less than 40)

SOLID FUEL

CO Emissions 0.11% (Eco pass level to be less than 0.12%) Particulate Matter 20 Nmg/m³ (Eco pass level to be less than 40)

Full list of emissions on page 44.

Available in a range of Stove Bright® colours.







Metallic







Metallic



7kW FIREVIEW co traditional

Fireview Eco stoves use an advanced air wash and tertiary air system within the combustion chamber to burn off more pollutants, producing a cleaner burning stove. Combined with exceptional controllability, they have outstanding usability. Pictured opposite. Fireview Eco T7-S with Standard Leg base.

- Ultra low emissions. Exceeding the Ecodesign Ready 2022 standard.
- Has achieved clearSkies level 5 certification.
- Exceptionally easy to light and control.
- Advanced clean burn air wash system that keeps the glass clear.
- Handcrafted in Devon using only the finest quality steel.
- Full riddling grate and ashpan.
- Max log length 400mm.
- Multifuel stove. Can also be used for woodburning only, due to its true flat grate.
- Compatible with rear flue adapter.
- Suitable for a 12mm superimposed hearth.
- Wood efficiency 79.0%. Solid fuel efficiency 79.0%.
- Passive air capability.

Stove dimensions. See page 37.











Standard height. Fireview Eco T7-S.

Integral Log Store Style base. Fireview Eco T7-L.



WOOD

CO Emissions 0.08% (Eco pass level to be less than 0.12%) Particulate Matter 29 Nmg/m³ (Eco pass level to be less than 40)

SOLID FUEL

CO Emissions 0.11% (Eco pass level to be less than 0.12%) Particulate Matter 20 Nmg/m³ (Eco pass level to be less than 40)

Full list of emissions on page 44.

Available in a range of Stove Bright® colours.







Rich Brown Honey-glo

Metallic



Metallic



9kW FIREVIEW CO CONTEMPORARY

The 9kW Fireview Eco packs the biggest punch in the Woodwarm Eco range. With a choice of two heights and two doors, contemporary, or traditional, these stoves create a show stopping room. Pictured opposite. Fireview Eco C9-L with Integral Log Store Style base.

- Ultra low emissions. Exceeding the Ecodesign Ready 2022 standard.
- Has achieved clearSkies level 5 certification.
- Exceptionally easy to light and control.
- Advanced clean burn air wash system that keeps the glass clear.
- Handcrafted in Devon using only the finest quality steel.
- Full riddling grate and ashpan.
- Max log length 400mm.
- Multifuel stove. Can also be used for woodburning only, due to its true flat grate.
- Compatible with rear flue adapter.
- Suitable for a 12mm superimposed hearth.
- Wood efficiency 76.8%. Solid fuel efficiency 77.7%.
- Passive air capability.

Stove dimensions. See page 38.













WOOD

CO Emissions 0.07% (Eco pass level to be less than 0.12%) Particulate Matter 19 Nmg/m³ (Eco pass level to be less than 40)

SOLID FUEL

CO Emissions 0.05% (Eco pass level to be less than 0.12%) Particulate Matter 12 Nmg/m³ (Eco pass level to be less than 40)

Full list of emissions on page 44.

Available in a range of Stove Bright® colours.







Rich Brown Honey-glo



Metallic







Light

Metallic



9kW FIREVIEW co traditional

The 9kW Fireview Eco stove is ideal for the largest rooms and spaces. All the Fireview Eco stoves offer an uninterrupted view of the flames and are handcrafted in Devon using only the finest quality steel. Pictured opposite. Fireview Eco T9-S with Standard Leg base.

- Ultra low emissions. Exceeding the Ecodesign Ready 2022 standard.
- Has achieved clearSkies level 5 certification.
- Exceptionally easy to light and control.
- Advanced clean burn air wash system that keeps the glass clear.
- Handcrafted in Devon using only the finest quality steel.
- Full riddling grate and ashpan.
- Max log length 400mm.
- Multifuel stove. Can also be used for woodburning only, due to its true flat grate.
- Compatible with rear flue adapter.
- Suitable for a 12mm superimposed hearth.
- Wood efficiency 76.8%. Solid fuel efficiency 77.7%.
- Passive air capability.

Stove dimensions. See page 38.













WOOD

CO Emissions 0.07% (Eco pass level to be less than 0.12%) Particulate Matter 19 Nmg/m³ (Eco pass level to be less than 40)

SOLID FUEL

CO Emissions 0.05% (Eco pass level to be less than 0.12%) Particulate Matter 12 Nmg/m³ (Eco pass level to be less than 40)

Full list of emissions on page 44.

Available in a range of Stove Bright® colours.

(Approximate colour representation only. Ask your dealer for details.)







Metallic Rich Brown Honey-glo



Charcoal





Light Charcoal





4kW PHOENIX FIREVVREN E

At only 422mm wide this 4kW stove is suitable for smaller rooms, garden rooms, lodges, boats and even conservatories. It may be the baby of the range with the 4kW output, but it still packs a punch. Ultra low emissions exceeding the Ecodesign Ready 2022 Standard make it a true environmental leader. Pictured opposite with an Integral Log Store Style Base.

- An additional 50mm deep, twin skin wall heatshield and a twin wall flue system allows distance from combustibles to be reduced to 150mm, including the heatshield. See page 45
- Ultra low emissions. Exceeding the Ecodesign Ready 2022 standard.
- Has achieved clearSkies level 5 certification.
- Exceptionally easy to light and control.
- Advanced clean burn air wash system that keeps the glass clear.
- Cool touch stainless steel handle and controls.
- Handcrafted in Devon using only the finest quality steel.
- Full riddling grate and ashpan.
- Max log length 310mm.
- Multifuel stove. Can also be used for woodburning only, due to its true flat grate.
- Compatible with rear flue adapter.
- Suitable for a 12mm superimposed hearth.
- Wood efficiency 79.6%. Solid fuel efficiency 79.7%.

Stove dimensions. See page 39.













Standard height

Integral Log Store Style base.



WOOD

CO Emissions 0.07% (Eco pass level to be less than 0.12%) Particulate Matter 16 Nmg/m³ (Eco pass level to be less than 40)

SOLID FUEL

CO Emissions 0.04% (Eco pass level to be less than 0.12%) Particulate Matter 6 Nmg/m³ (Eco pass level to be less than 40)

Full list of emissions on page 44.

Available in a range of Stove Bright® colours.







Metallic







Light Charcoal

Metallic



4kW PHOENIX FIREWREN

This slim 4kW convector stove allows installation in areas closer to combustibles where conventional stoves can not be used. A cleverly designed integral heatshield casing cools the surface temperature of the sides and rear whilst the top convection vents allow heat to permeate the room. It is important to follow the distance from combustibles guidelines on page 39. Pictured opposite with a Standard Leg Base.

- Heatshield casing allows reduced distance from combustibles typically 150mm from the rear. This should be achieved by using a twin wall flue system.
- Ultra low emissions. Exceeding the Ecodesign Ready 2022 standard.
- Has achieved clearSkies level 5 certification.
- Exceptionally easy to light and control.
- Advanced clean burn air wash system that keeps the glass clear.
- Cool touch stainless steel handle and controls.
- Handcrafted in Devon using only the finest quality steel.
- Full riddling grate and ashpan.
- Max log length 310mm.
- Multifuel stove. Can also be used for woodburning only, due to its true flat grate.
- Compatible with top or rear flue when using a rear insulated T adapter.
- Suitable for a 12mm superimposed hearth.
- Wood efficiency 79.6%. Solid fuel efficiency 79.7%.

Stove dimensions. See page 39.













Integral Log Store Style base.



WOOD

CO Emissions 0.07% (Eco pass level to be less than 0.12%) Particulate Matter 16 Nmg/m³ (Eco pass level to be less than 40)

2022 STANDARD

SOLID FUEL

CO Emissions 0.04% (Eco pass level to be less than 0.12%) Particulate Matter 6 Nmg/m³ (Eco pass level to be less than 40)

Full list of emissions on page 44.

Available in a range of Stove Bright® colours.







Metallic







Metallic



5kW PHOENIX FIREGEM FCO

This slender contemporary stove, with a depth of only 317mm, is ideal for shallow fireplaces or where you don't want too much protrusion into the room. A wide glass door gives a great view of the hypnotic flames, providing a beautiful focal point to any home. Pictured opposite with a Standard Leg Base.

- An additional 50mm deep, twin skin wall heatshield and a twin wall flue system allows distance from combustibles to be reduced to 150mm, including the heatshield. See page 45
- Slender depth stove.
- Ultra low emissions. Exceeding the Ecodesign Ready 2022 standard.
- Has achieved clearSkies level 5 certification.
- Exceptionally easy to light and control.
- Advanced clean burn air wash system that keeps the glass clear.
- Cool touch stainless steel handle and controls.
- Handcrafted in Devon using only the finest quality steel.
- Full riddling grate and ashpan.
- Max log length 400mm.
- Multifuel stove. Can also be used for woodburning only, due to its true flat grate.
- Compatible with rear flue adapter.
- Suitable for a 12mm superimposed hearth.
- Wood efficiency 77.6%. Solid fuel efficiency 81.1%.

Stove dimensions. See page 40.











Standard height

Integral Log Store Style base.



WOOD

CO Emissions 0.10% (Eco pass level to be less than 0.12%) Particulate Matter 19 Nmg/m³ (Eco pass level to be less than 40)

SOLID FUEL

CO Emissions 0.08% (Eco pass level to be less than 0.12%) Particulate Matter 7 Nmg/m³ (Eco pass level to be less than 40)

Full list of emissions on page 44.

Available in a range of Stove Bright® colours.







Metallic









Metallic



5kW PHOENIX FIREGEM

The slimline 5kW convector stove, allows installation in areas closer to combustibles where conventional stoves can not be used. A cleverly designed integral heatshield casing cools the surface temperature of the sides and rear whilst the top convection vents allow the heat to permeate the room. It is important to follow the distance from combustibles guidelines on page 40. Pictured opposite with an Integral Log Store Style Base.

- Slender depth stove.
- Heatshield casing allows reduced distance from combustibles typically 200mm from the rear. This should be achieved by using a twin wall flue system.
- Ultra low emissions. Exceeding the Ecodesign Ready 2022 standard.
- Has achieved clearSkies level 5 certification.
- Exceptionally easy to light and control.
- Advanced clean burn air wash system that keeps the glass clear.
- Cool touch stainless steel handle and controls.
- Handcrafted in Devon using only the finest quality steel.
- Full riddling grate and ashpan.
- Max log length 400mm.
- Multifuel stove. Can also be used for woodburning only, due to its true flat grate.
- Compatible with top or rear flue when using a rear insulated T adapter.
- Suitable for a 12mm superimposed hearth.
- Wood efficiency 77.6%. Solid fuel efficiency 81.1%.

Stove dimensions. See page 40.











Standard height

Integral Log Store Style base.



WOOD

CO Emissions 0.10% (Eco pass level to be less than 0.12%) Particulate Matter 19 Nmg/m³ (Eco pass level to be less than 40)

2022 STANDARD

SOLID FUEL

CO Emissions 0.08% (Eco pass level to be less than 0.12%) Particulate Matter 7 Nmg/m³ (Eco pass level to be less than 40)

Full list of emissions on page 44.

Available in a range of Stove Bright® colours.

(Approximate colour representation only. Ask your dealer for details.)







Metallic







Metallic



5kW PHOENIX FIREBRIGHT CO INSET

The Firebright Eco Inset uses its advanced air wash and tertiary air systems within the combustion chamber to burn off more pollutants, producing a cleaner burning stove, reducing emissions and exceeding the Ecodesign Ready 2022 Standard. Giving it class leading environmental credentials. This highly efficient stove naturally convects heat into the heart of the room.

- Designed to replace open fires where most of the heat is lost up the chimney.
- Ultra low emissions. Exceeding the Ecodesign Ready 2022 standard.
- Has achieved clearSkies level 5 certification.
- Exceptionally easy to light and control.
- Advanced clean burn air wash system that keeps the glass clear.
- Naturally Convects heat into the heart of the room.
- Cool touch stainless steel handle and controls.
- Handcrafted in Devon using only the finest quality steel.
- Full riddling grate and ashpan.
- Max log length 270mm.
- Multifuel stove. Can also be used for woodburning only, due to its true flat grate.
- Compatible with top flue only. 90° or 45°.
- Suitable for a hearth 125 mm (5") and made of solid construction (e.g. concrete, stone, brick).
- Wood efficiency 79.9%. Solid fuel efficiency 80.4%.

Stove dimensions. See page 43.











Eco Firebright 5kW Inset



WOOD

CO Emissions 0.07% (Eco pass level to be less than 0.12%) Particulate Matter 36 Nmg/m³ (Eco pass level to be less than 40)

2022 STANDARD

SOLID FUEL

CO Emissions 0.06% (Eco pass level to be less than 0.12%) Particulate Matter 10 Nmg/m³ (Eco pass level to be less than 40)

Full list of emissions on page 44.

Available in a range of Stove Bright® colours.







Metallic







Metallic



6kW PHOENIX

As with all our stoves, this contemporary 6kW stove is made with the highest quality steel and is handcrafted in Devon. Our passion for design and detail have helped us create a stove that combines ultra low emissions with exceptional controllability. Pictured opposite with an Integral Log Store Style Base.

- An additional 50mm deep, twin skin wall heatshield and a twin wall flue system allows distance from combustibles to be reduced to 150mm, including the heatshield. See page 45
- Ultra low emissions. Exceeding the Ecodesign Ready 2022 standard.
- Has achieved clearSkies level 5 certification.
- Exceptionally easy to light and control.
- Advanced clean burn air wash system that keeps the glass clear.
- Cool touch stainless steel handle and controls.
- Handcrafted in Devon using only the finest quality steel.
- Full riddling grate and ashpan.
- Max log length 440mm.
- Multifuel stove. Can also be used for woodburning only, due to its true flat grate.
- Compatible with rear flue adapter.
- Suitable for a 12mm superimposed hearth.
- Wood efficiency 79.7%. Solid fuel efficiency 78.3%.

Stove dimensions. See page 41.













Standard height

Integral Log Store Style base.



WOOD

CO Emissions 0.04% (Eco pass level to be less than 0.12%) Particulate Matter 18 Nmg/m³ (Eco pass level to be less than 40)

2022 STANDARD

SOLID FUEL

CO Emissions 0.05% (Eco pass level to be less than 0.12%) Particulate Matter 11 Nmg/m³ (Eco pass level to be less than 40)

Full list of emissions on page 44.

Available in a range of Stove Bright® colours.







Metallic





Metallic



6kW PHOENIX FIREBLAZE

This highly efficient ultra low emission 6kW convector stove allows installation in areas closer to combustibles where conventional stoves can not be used. A cleverly designed integral heatshield casing cools the surface temperature of the sides and rear whilst the top convection vents allow the heat to permeate the room. It is important to follow the distance from combustibles guidelines on page 41. Pictured opposite with an Integral Log Store Style Base.

- Heatshield casing allows reduced distance from combustibles typically 200mm from the rear. This should be achieved by using a twin wall flue system.
- Ultra low emissions. Exceeding the Ecodesign Ready 2022 standard.
- Has achieved clearSkies level 5 certification.
- Exceptionally easy to light and control.
- Advanced clean burn air wash system that keeps the glass clear.
- Cool touch stainless steel handle and controls.
- Handcrafted in Devon using only the finest quality steel.
- Full riddling grate and ashpan.
- Max log length 440mm.
- Multifuel stove. Can also be used for woodburning only, due to its true flat grate.
- Compatible with top or rear flue when using a Rear insulated T adapter.
- Suitable for a 12mm superimposed hearth.
- Wood efficiency 79.7%. Solid fuel efficiency 78.3%.

Stove dimensions. See page 41.













WOOD

CO Emissions 0.04% (Eco pass level to be less than 0.12%) Particulate Matter 18 Nmg/m³ (Eco pass level to be less than 40)

2022 STANDARD

SOLID FUEL

CO Emissions 0.05% (Eco pass level to be less than 0.12%) Particulate Matter 11 Nmg/m³ (Eco pass level to be less than 40)

Full list of emissions on page 44.

Available in a range of Stove Bright® colours.

(Approximate colour representation only. Ask your dealer for details.)







Rich Brown Honey-glo



Metallic



Charcoal





Metallic



8kW PHOENIX FIREBUG FCC

The stunning 8kW Firebug is ideal for larger living spaces. Clean burn efficiency and ultra low emissions combined with exceptional controllability have created a true class leader. Pictured opposite with a Standard Leg Base.

- An additional 50mm deep, twin skin wall heatshield and a twin wall flue system allows distance from combustibles to be reduced to 150mm, including the heatshield. See page 45
- Ultra low emissions. Exceeding the Ecodesign Ready 2022 standard.
- Has achieved clearSkies level 5 certification.
- Exceptionally easy to light and control.
- Advanced clean burn air wash system that keeps the glass clear.
- Cool touch stainless steel handle and controls.
- Handcrafted in Devon using only the finest quality steel.
- Full riddling grate and ashpan.
- Max log length 440mm.
- Multifuel stove. Can also be used for woodburning only, due to its true flat grate.
- Compatible with rear flue adapter.
- Suitable for a 12mm superimposed hearth.
- Wood efficiency 78.4%. Solid fuel efficiency 79.9%.

Stove dimensions. See page 42.













WOOD

CO Emissions 0.04% (Eco pass level to be less than 0.12%) Particulate Matter 32 Nmg/m³ (Eco pass level to be less than 40)

SOLID FUEL

CO Emissions 0.05% (Eco pass level to be less than 0.12%) Particulate Matter 13 Nmg/m³ (Eco pass level to be less than 40)

Full list of emissions on page 44.

Available in a range of Stove Bright® colours.







Rich Brown Honey-glo



Metallic







Metallic

32.



8kW PHOENIX FIREBUG

The 8kW Firebug convector stove is designed for larger living spaces in areas closer to combustibles where conventional stoves can not be used. A cleverly designed integral heatshield casing cools the surface temperature of the sides and rear whilst the top convection vents allow the heat to permeate into the room. It is important to follow the distance from combustibles guidelines on page 42. Pictured opposite with an Integral Log Store Style Base.

- Heatshield casing allows reduced distance from combustibles typically 300mm from the rear. This should be achieved by using a twin wall flue system.
- Ultra low emissions. Exceeding the Ecodesign Ready 2022 standard.
- Has achieved clearSkies level 5 certification.
- Exceptionally easy to light and control.
- Advanced clean burn air wash system that keeps the glass clear.
- Cool touch stainless steel handle and controls.
- Handcrafted in Devon using only the finest quality steel.
- Full riddling grate and ashpan.
- Max log length 440mm.
- Multifuel stove. Can also be used for woodburning only, due to its true flat grate.
- Compatible with top or rear flue when using a Rear insulated T adapter.
- Suitable for a 12mm superimposed hearth.
- Wood efficiency 78.4%. Solid fuel efficiency 79.9%.

Stove dimensions. See page 42.













WOOD

CO Emissions 0.04% (Eco pass level to be less than 0.12%) Particulate Matter 32 Nmg/m³ (Eco pass level to be less than 40)

SOLID FUEL

CO Emissions 0.05% (Eco pass level to be less than 0.12%) Particulate Matter 13 Nmg/m³ (Eco pass level to be less than 40)

Full list of emissions on page 44.

Available in a range of Stove Bright® colours.

(Approximate colour representation only. Ask your dealer for details.)







Rich Brown

Metallic Honey-glo



Charcoal



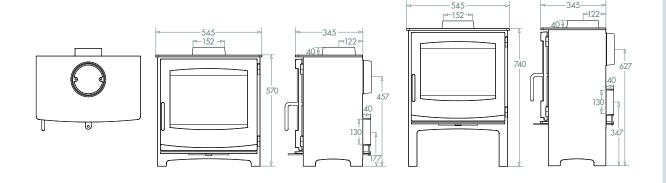


Metallic



5kW FIREVIEW ECO DIMENSIONS

5kW FIREVIEW ECO C5-S/C5-L



DISTANCE FROM COMBUSTIBLES

SINGLE WALL FLUE:

Top 450mm.
Rear 300mm.
Side 400mm.

TWIN WALL FLUE:

Top 450mm. Rear 150mm. Side 400mm.

WEIGHT

STANDARD HEIGHT.

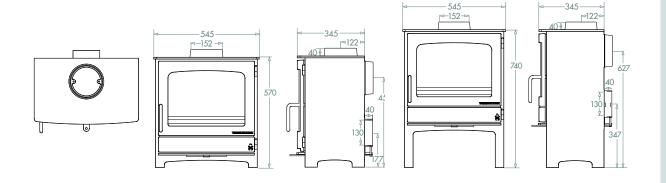
■ 98ka

TALL LOG STORE STYLE.

■ 109kg

- These distances from combustibles can only be achieved by using the supplied single skin heatshield.
- The clearance between the stove and any non combustible surface is not recommended to be any less than 152mm from the side or rear and 300mm from above.

5kW FIREVIEW ECO T5-S/T5-L



DISTANCE FROM COMBUSTIBLES

SINGLE WALL FLUE:

Top 450mm. Rear 300mm. Side 400mm.

TWIN WALL FLUE:

TWIN WALL FLUE: Top 450mm.

Rear 150mm. Side 400mm.

WEIGHT

STANDARD HEIGHT.

■ 98kg

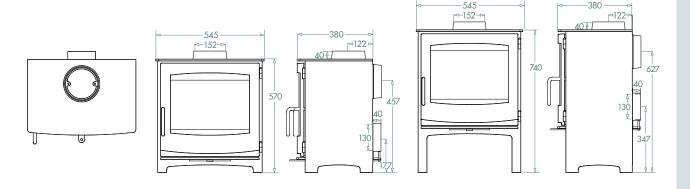
TALL LOG STORE STYLE.

■ 109kg

- These distances from combustibles can only be achieved by using an additional single skin heatshield.
- The clearance between the stove and any non combustible surface is not recommended to be any less than 152mm from the side or rear and 300mm from above.

7kW FIREVIEW ECO DIMENSIONS

7kW FIREVIEW ECO C7-S/C7-L



DISTANCE FROM COMBUSTIBLES

SINGLE WALL FLUE:

Top 450mm. Rear 200mm. Side 400mm.

TWIN WALL FLUE:

Top 450mm. Rear 150mm. Side 400mm.

WEIGHT

STANDARD HEIGHT.

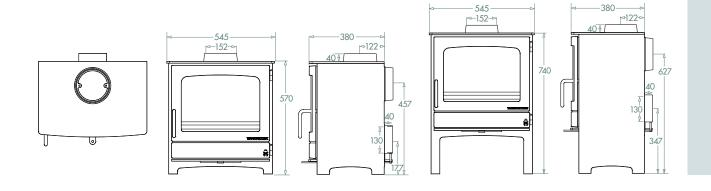
■ 103kg

TALL LOG STORE STYLE.

■ 117kg

- These distances from combustibles can only be achieved by using the supplied single skin heatshield.
- The clearance between the stove and any non combustible surface is not recommended to be any less than 152mm from the side or rear and 300mm from above.

7kW FIREVIEW ECO T7-S/T7-L



DISTANCE FROM COMBUSTIBLES

SINGLE WALL FLUE:

Top 450mm. Rear 200mm. Side 400mm.

TWIN WALL FLUE:

Top 450mm. Rear 150mm. Side 400mm.

WEIGHT

STANDARD HEIGHT.

■ 103kg

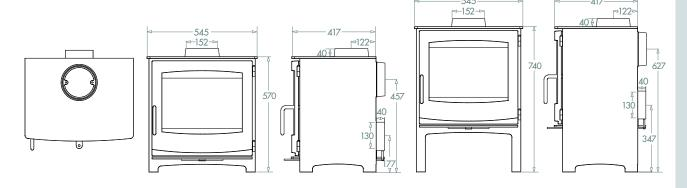
TALL LOG STORE STYLE.

■ 117kg

- These distances from combustibles can only be achieved by using an additional single skin heatshield.
- The clearance between the stove and any non combustible surface is not recommended to be any less than 152mm from the side or rear and 300mm from above.

9kW FIREVIEW ECO DIMENSIONS

9kW FIREVIEW ECO C9-S/C9-L



DISTANCE FROM COMBUSTIBLES

SINGLE WALL FLUE:

Top 450mm. Rear 250mm. Side 400mm.

TWIN WALL FLUE:

Top 450mm.
Rear 150mm.
Side 400mm.

WEIGHT

STANDARD HEIGHT.

■ 108kg

TALL LOG STORE STYLE.

■ 125kg

WEIGHT

■ 108kg

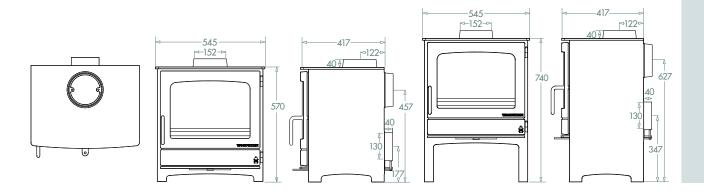
■ 125kg

STANDARD HEIGHT.

TALL LOG STORE STYLE.

- These distances from combustibles can only be achieved by using the supplied single skin heatshield.
- The clearance between the stove and any non combustible surface is not recommended to be any less than 152mm from the side or rear and 300mm from above.

9kW FIREVIEW ECO T9-S/T9-L



DISTANCE FROM COMBUSTIBLES

SINGLE WALL FLUE:

Top 450mm. Rear 250mm.

Side 400mm.

TWIN WALL FLUE:

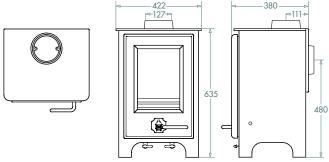
Top 450mm. Rear 150mm.

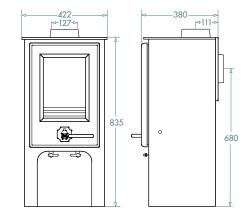
Side 400mm.

■ These distances from combustibles can only be achieved by using an additional single skin heatshield.

FIREWREN ECO DIMENSIONS

4kW PHOENIX FIREWREN CONVECTOR ECO





DISTANCE FROM COMBUSTIBLES

SINGLE WALL FLUE:		TWIN WALL FLUE:	
Тор	400mm.	Тор	400mm.
Side	750mm.	Side	600mm.
Rear	650mm.	Rear	500mm.

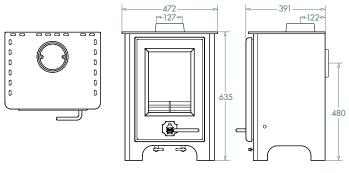
 An additional 50mm deep, twin skin wall heatshield and a twin wall flue system allows distance from combustibles to be reduced to 150mm, including the heatshield.

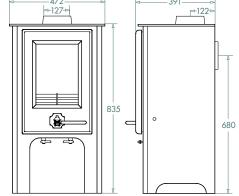
WEIGHT

STANDARD HEIGHT. 97kg TALL LOG STORE STYLE. 108kg

■ The clearance between the stove and any non combustible surface is not recommended to be any less than 152mm from the side or rear and 300mm from above.

4kW PHOENIX FIREWREN CONVECTOR ECO





DISTANCE FROM COMBUSTIBLES

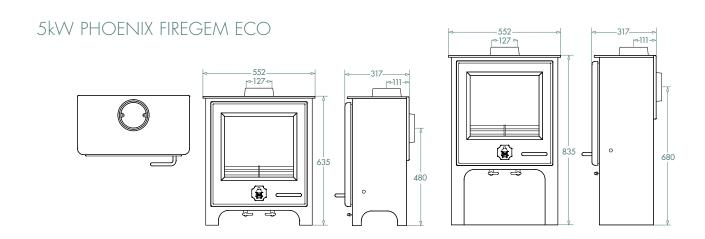
SINGLE WALL FLUE:		I WIN WALL FLUE:	
Тор	1000mm.	Тор	1000mm.
Side	400mm.	Side	400mm.
Rear	400mm.	Rear	150mm.

WEIGHT

CINICIE WALL FILLE

STANDARD HEIGHT. 102kg TALL LOG STORE STYLE. 113kg

FIREGEM ECO DIMENSIONS



DISTANCE FROM COMBUSTIBLES

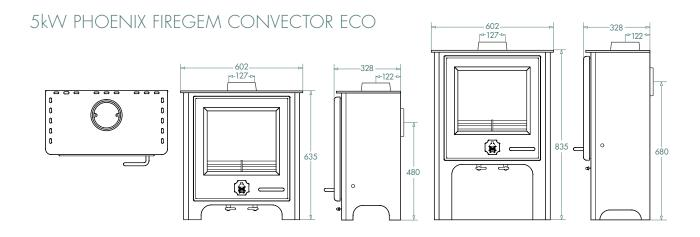
SINGLE WALL FLUE:		TWIN WALL FLUE:	
Тор	400mm.	Тор	400mm
Side	550mm.	Side	500mm
Rear	750mm.	Rear	700mm

 An additional 50mm deep, twin skin wall heatshield and a twin wall flue system allows distance from combustibles to be reduced to 150mm, including the heatshield.

WEIGHT

STANDARD HEIGHT. 107kg TALL LOG STORE STYLE. 116kg

■ The clearance between the stove and any non combustible surface is not recommended to be any less than 152mm from the side or rear and 300mm from above.



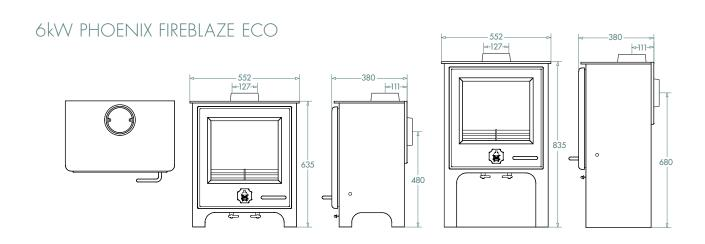
DISTANCE FROM COMBUSTIBLES

SINGLE WALL FLUE:		TWIN WALL FLUE:	
Тор	1000mm.	Тор	1000mm
Side	450mm.	Side	400mm.
Rear	350mm.	Rear	200mm.

WEIGHT

STANDARD HEIGHT. 112kg TALL LOG STORE STYLE. 121kg

FIREBLAZE ECO DIMENSIONS



DISTANCE FROM COMBUSTIBLES

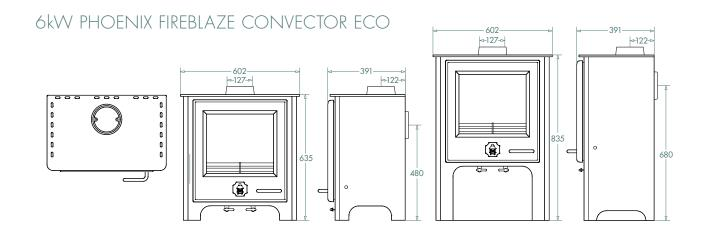
SINGLE WALL FLUE:		TWIN WALL FLUE:	
Тор	400mm.	Тор	400mm
Side	550mm.	Side	550mm.
Rear	600mm.	Rear	550mm.

 An additional 50mm deep, twin skin wall heatshield and a twin wall flue system allows distance from combustibles to be reduced to 150mm, including the heatshield.

WEIGHT

STANDARD HEIGHT. 118kg TALL LOG STORE STYLE. 132kg

■ The clearance between the stove and any non combustible surface is not recommended to be any less than 152mm from the side or rear and 300mm from above.



DISTANCE FROM COMBUSTIBLES

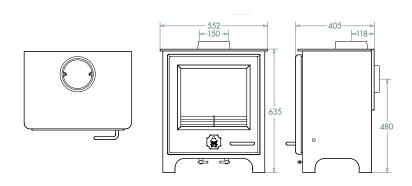
SINGLE WALL FLUE:		TWIN WALL FLUE:	
Тор	1000mm.	Тор	1000mm
Side	450mm.	Side	400mm.
Rear	400mm.	Rear	200mm.

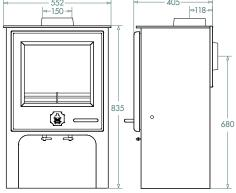
WEIGHT

STANDARD HEIGHT. 123kg TALL LOG STORE STYLE. 137kg

FIREBUG ECO DIMENSIONS

8kW PHOENIX FIREBUG ECO





DISTANCE FROM COMBUSTIBLES

SINGLE WALL FLUE:		TWIN WALL FLUE:	
Тор	400mm.	Тор	400mm.
Side	650mm.	Side	600mm.
Rear	800mm.	Rear	750mm.

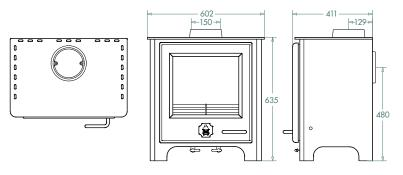
 An additional 50mm deep, twin skin wall heatshield and a twin wall flue system allows distance from combustibles to be reduced to 150mm, including the heatshield.

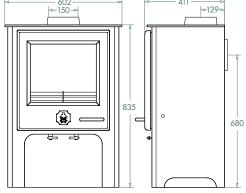
WEIGHT

STANDARD HEIGHT. 137kg TALL LOG STORE STYLE. 149kg

■ The clearance between the stove and any non combustible surface is not recommended to be any less than 152mm from the side or rear and 300mm from above.

8kW PHOFNIX FIREBUG CONVECTOR FCO





DISTANCE FROM COMBUSTIBLES

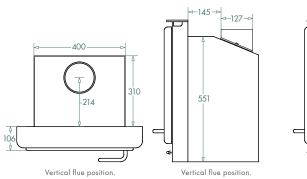
SINGLE WALL FLUE:		TWIN WALL FLUE:	
Тор	1000mm.	Тор	1000mm
Side	450mm.	Side	400mm.
Rear	500mm.	Rear	300mm.

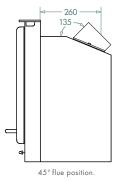
WEIGHT

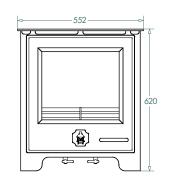
STANDARD HEIGHT. 142kg TALL LOG STORE STYLE. 154kg

FIREBRIGHT ECO DIMENSIONS

5kW PHOENIX FIREBRIGHT INSET ECO



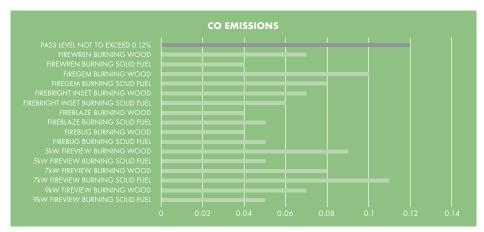




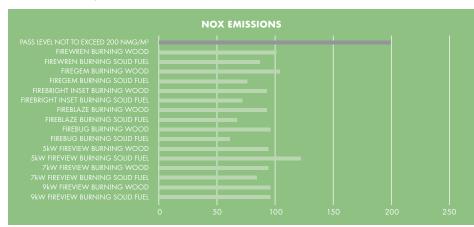


EMISSIONS

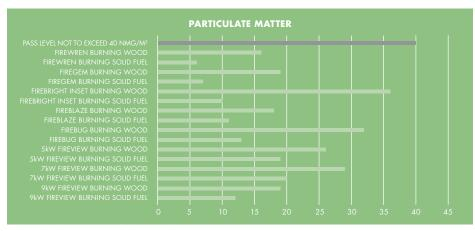
Phoenix and Fireview Eco Stoves have exceeded the Ecodesign Ready standard well ahead of the 2022 Clean Air Act regulations. The full list of ultra low emissions are set out in the graphs below.



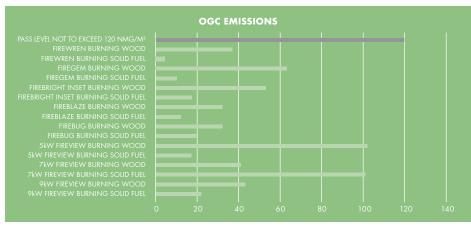
Produced under industry standard test conditions @ (13% 02)



Produced under industry standard test conditions @ (13% 02)



Produced under industry standard test conditions @ (13% 02)



Produced under industry standard test conditions @ (13% 02)

ACCESSORIES



FIRE RETARDANT GAUNTLET

Universal handed gauntlet that has an Al fire rating. (Included in stove)



HEATSHIELD

Wall mounted double skinned heatshield which reduces the heat transfer to the wall.

See page 46 for more details.



PHOENIX OPERATING TOOL

This multi-purpose tool has a stainless steel handle and steel head. Can be used as a riddling control, Primary air adjuster and ash pan handle. (Included in stove)



FIREVIEW OPERATING TOOL

This multi-purpose tool has a stainless steel handle and steel head. Can be used as a riddling control, Primary air adjuster and ash pan handle. (Included in stove)



THERMOMETER

Dual purpose thermometer which can be used on the flue or the stove and will help with the optimum running of the appliance.



REAR FILLE ADAPTOR

Allows for a vertical rear outlet. There are two holes allowing for different installation distances. For example when the flue is further back.



LOG CRADLE

Made of steel construction, the cradle can be customised with up to 14 characters, or can be left plain.



LOG HOPPER

Made with rolled steel, this attractive log holder also has a kindling store.

HELPFUL INFORMATION

DEALER LOCATOR

To find your nearest Woodwarm dealer please visit woodwarmstoves.co.uk and simply type in your postcode.

For further help and advice see FAQs on our website www.woodwarmstoves.co.uk

SIZING

A good rule of thumb guide to calculate the heat requirement is:

Height x width x depth in metres divided by 14 (Divide the cubic footage of the room by 500) This will give you the kilowatt requirement.

Formula: $\frac{H \times W \times D}{14}$ = kilowatts

This is based on an average house insulation with room temperatures of 20°C and an outside ambient temperature of -1°C

HEATSHIFIDS

Heatshields can be useful if the stove needs to be installed closer than normal to combustibles. When using our additional 50mm deep, twin skin wall heatshield and a twin wall flue system you can reduce the distance from combustibles to 150mm, including the heatshield.

Alternatively our Phoenix Convector stoves have integral heatshields fitted as standard, which allow reduced distances to combustibles at the sides and from only 150mm to the rear. For more advice please talk to your local Woodwarm stockist.

- Only burn dry wood fuel. Fuel with more than 20% moisture will seriously impede the performance of your stove.
- Fuel should not be stored under or around any stove while the stove is in use.
- All flues should be swept on a regular basis, dependent on usage.
- Booklets detailing installation requirements and operating instructions are supplied with each stove.
- The illustrations in this brochure do not necessarily comply with local building regulations.
- Woodwarm stoves are all defined as Class 1 appliances.
- All local regulations, including those referring to national and European Standards including BS EN 15287, BS 6999, BS 8303 must be complied with when installing this appliance.
- A carbon monoxide alarm must be fitted to BS EN 50292
- Metal Developments Ltd reserve the right to change their specifications at any time.
- To find a qualified installer see our website www.woodwarmstoves.co.uk/#dealer-locator





METAL DEVELOPMENTS LTD. VICTOR HOUSE, GREENHAM BUSINESS PARK, WELLINGTON, SOMERSET, TA21 OLR

T. 01884 35806 E. sales@woodwarmstoves.co.uk

www.woodwarmstoves.co.uk

